

F

GCSE (9–1) Mathematics J560/02 Paper 2 (Foundation Tier) Practice Paper

Date - Morning/Afternoon

Time allowed: 1 hour 30 minutes



You may use:

- · Geometrical instruments
- · Tracing paper

Do not use:

· A calculator



First name	
Last name	
Centre number	Candidate number

INSTRUCTIONS

- Use black ink. You may use an HB pencil for graphs and diagrams.
- Complete the boxes above with your name, centre number and candidate number.
- Answer all the questions.
- Read each question carefully before you start your answer.
- Where appropriate, your answers should be supported with working. Marks may be given for a correct method even if the answer is incorrect.
- · Write your answer to each question in the space provided.
- Additional paper may be used if required but you must clearly show your candidate number, centre number and question number(s).
- · Do not write in the bar codes.

INFORMATION

- The total mark for this paper is 100.
- The marks for each question are shown in brackets [].
- This document consists of 24 pages.

Answer all the questions

1 (a) Write these numbers in order of size, smallest first.

12

-7

-11

-2

(b) Insert <, > or = to make each statement true.

(i) $\frac{3}{5}$ 0.47

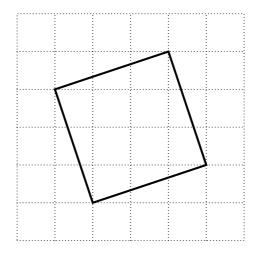
[1]

[1]

(iii)
$$\frac{3}{16}$$
 $\frac{1}{4}$

[1]

2 This square is drawn on a one-centimetre square grid.



Work out the area of the square.

..... cm² [3]

3	(a)	Work out.	
		(i) $4+6\times 3-5$	
			(a)(i)[1]
		(ii) 30 ÷ (3 + 2)	
			(ii)[1]
		(iii) 1 + 2 ³	
			(iii)[1]
	(b)	Round 162.645	
		(i) to 1 decimal place,	
			4.70
			(b)(i)[1]
		(ii) to 2 significant figures.	
			(ii)[1]
	(c)	Estimate the value of $\frac{4.34 \times 19.2}{11.3}$.	

(c)[2]

	4		
4	Milly has a 12 m length of material.		
	She uses four lengths of 2.3 m to make curtains. She uses the rest to make cushions. A cushion needs a length of 0.48 m of the material.		
	Show that she can make no more than five cushions.		[5]
5	Work out.		
	(a) 926 – 382		
		(a)	[1]
	(b) 517 × 16		

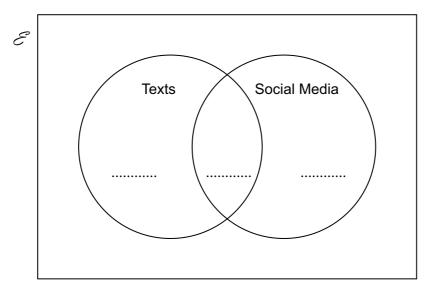
6	(a)	Jacob earns £93.20 for 8 hours' work. He gets the same amount of pay for each hour.		
		What is his rate of pay per hour?		
			(a) £[[2]
	(b)	Lena works for 34 hours from Monday to Friday at h On Saturdays she gets an overtime rate of pay. The overtime rate is 1.5 times her normal rate.	er normal rate of pay.	
		She works for 4 hours on a Saturday. Altogether Lena earns £320 for her week's work.		
		What is her normal rate of pay per hour?		
			(b) £	[3]

7	Len	non drinks are made by mixing concentrate with water.
	(a)	Sian has a lemon drink made by mixing 120 ml of concentrate with 180 ml of water.
		What percentage of her lemon drink is concentrate?
		(a) % [3]
	(b)	Sophia has a lemon drink made by mixing 70 ml of concentrate with 180 ml of water. Tommy has a lemon drink made by mixing 90 ml of concentrate with 270 ml of water.
		Who has the stronger drink, Sophia or Tommy? Show your working.
		[4]

8	(a)	Here is a li	st of num	bers.							
		32	33	34	35	36	37	38	39	40	
		From this I	ist, write	down							
		(i) a mult	iple of 7,								
							(a)	(i)			[1]
		(ii) a squa	are numb	er,							
							(ii)			[1]
		(iii) a prim	e numbe	r.			`	,			
							(i	ii)			[1]
	(b)	Circle the t	t wo state	ments th	at are fal	se.					
		Α	If p is a	ın integei	then 3p	is a mult	iple of 3.				
		В	If q is a	n even n	umber th	en $\frac{q}{2}$ is a	always ar	ı even nı	ımber.		
		С	If s is a	n integer	then 2s	+ 1 is an	odd num	ber.			
		D	If t is a	n even n	umber the	en t ³ is a	n odd nu	mber.			[2]

9 50 students were asked in a survey whether they use texts or so	ocial media.
--	--------------

- 20 students said they only use texts.
- 8 students said they only use social media.
- 17 students said they use both texts and social media.
- (a) Put this information on the Venn diagram.



[1]

(b) How many of the students in the survey do not use texts or social media?

(b)	\	ro	ī
w	1	-	. 1

(c) One of the students in the survey is chosen at random.

What is the probability that this student uses texts?

(c)[2]

10 Jason is playing a gam	10	Jason	is	playing	а	game	€.
---------------------------	----	-------	----	---------	---	------	----

He has two sets of cards.

One set has three red cards, numbered 1, 2 and 3.

The other set has four green cards, numbered 4, 5, 6 and 8.

Jason chooses a red card and a green card at random.

He works out his score by adding the numbers on the two cards together.

(a) Complete the table to show all the possible scores.

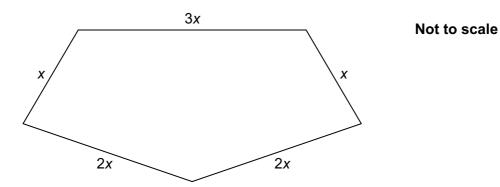
	3				
Red card	2				10
	1	5			
_		4	5	6	8
		•	Greer	n card	

[2]

- (b) Work out the probability that Jason gets
 - (i) a score of 10,

(ii) a score of 9 or more.

11 (a) Here is a pentagon.



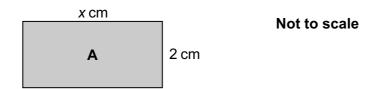
Write down an expression for the perimeter of the pentagon. Give your answer in its simplest form.

(a)		[1]
-----	--	-----

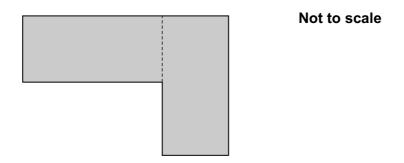
(b) Simplify fully.

$$4x + 3y - 2 + 2x - 8y - 6$$

(c) Shape A is a rectangle of length x cm and width 2 cm.



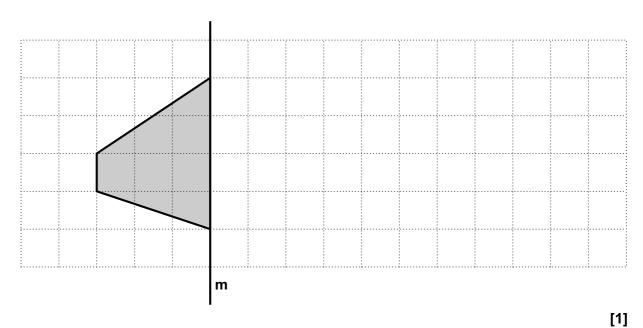
The shape below contains two rectangles that are identical to shape A.



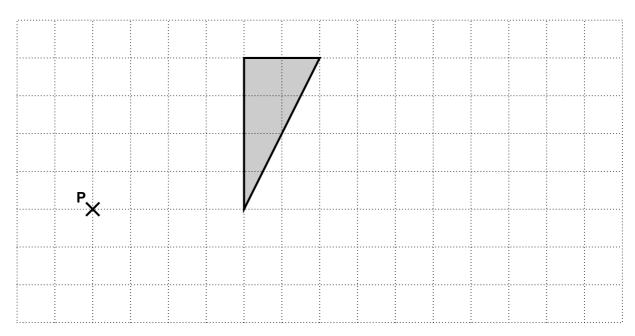
Work out an expression for the perimeter of this shape. Give your answer in its simplest form.

(c) cm [3]

12 (a) Reflect the shape in the line m.

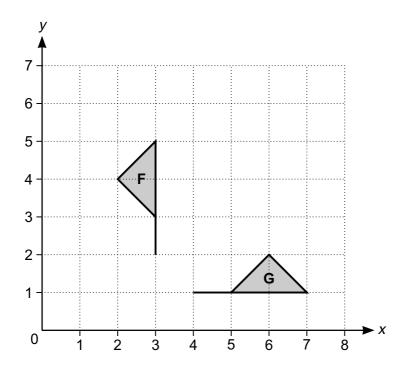


(b) Enlarge the triangle with centre **P** and scale factor $\frac{1}{2}$.



[2]

(c) Here are two flags.



Flag ${\bf F}$ is rotated onto Flag ${\bf G}$.

Describe the rotation fully.

 	 [2]

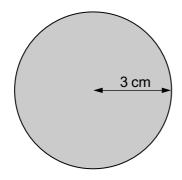
13 (a) Work out.

$$\frac{3}{7} + \frac{4}{5}$$

Give your answer as a mixed number.

(a)[3]

(b) This is a circle with radius 3 cm.



Not to scale

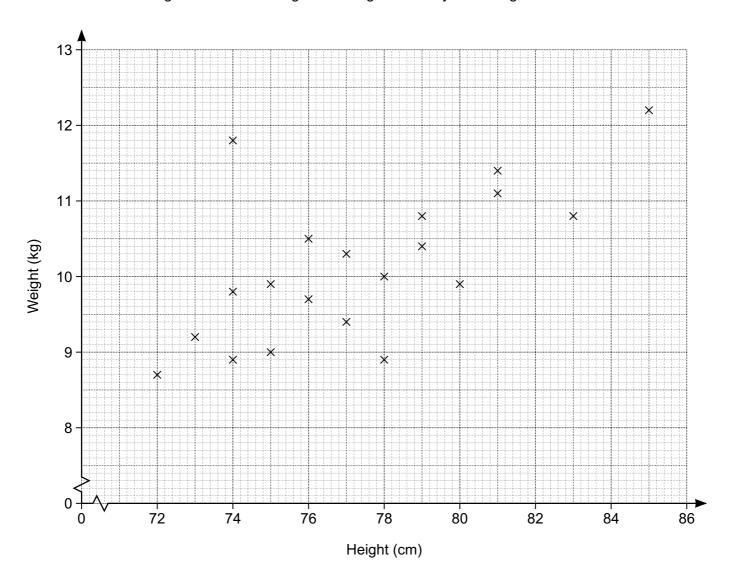
Work out the area of the circle. Give your answer in terms of π .

(b) cm² [2]

14 (a) The *n*th term of a sequence is given by $2n^2 + 1$.

	Write down the fi	rst three terms	s of this seque	ence.		
				(a)	, ,	 [2]
(b)	Here are the first	four terms of	a different sed	quence.		
		2	7	12	17	
	Write an express	ion for the <i>n</i> th	term of this s	equence.		
				(b)		 [2]

15 The scatter diagram shows the height and weight of twenty babies aged 12 months.



(a) Leila is 12 months old. Her height is 81 cm and she weighs 10.4 kg.

Put a cross on the diagram to represent this.

[1]

(b) Archie is 12 months old. His height is 75 cm.

Draw a line of best fit and use it to estimate Archie's weight.

(b) kg [2]

(c) The height and weight of one of the babies is not typical for babies aged 12 months.

Circle the point on the diagram representing this baby.

[1]

(d)	Josie has a baby who is 15 months old
	Her baby has a height of 82 cm.

Josie is going to use the line of best fit to estimate what her baby's weight should be.

Explain why it may not be sensible for Josie to do this.

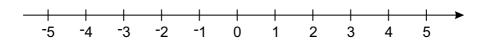
 	 [1]

16 (a) Solve this inequality.

$$3x - 2 \leq 10$$

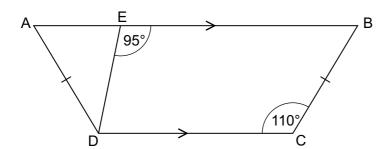
(a)[2]

(b) Represent your solution to part (a) on the number line.



[1]

17	ABCD is a trapezium
	AD - BC



Not to scale

Work out

(a) angle EBC,

(a)		 															0	I	[1	ı	
•	,																					

(b) angle ADE.

(b)	°	[2]
-----	---	-----

18 The angles in a triangle are in the ratio 1 : 2 : 3. Neil says

This is a right-angled triangle.

Is Neil correct?
Show your reasoning.

......[3]

7⁻²

\α/ 1

(b) Use numbers from this box to complete the statements.

$$\begin{pmatrix}
0 & 1 & \sqrt{2} & \sqrt{3} \\
\frac{1}{2} & \frac{1}{\sqrt{2}} & \frac{1}{\sqrt{3}} & \frac{\sqrt{3}}{2}
\end{pmatrix}$$

(i)
$$\tan 45^{\circ} = \dots$$
 [1]

(ii)
$$\cos 30^{\circ} = \dots$$
 [1]

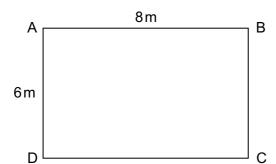
20 This is a square.

4(x-2) cm		Not to scale
	(5x - 20) cm	

Work out the length of the side of the square.

cm l	Γ5
 · · · · ·	┖~

21 ABCD is a rectangle.



Not to scale

(a) Sunita calculates the length of AC, but gets it wrong.

$$8^{2} - 6^{2} = AC^{2}$$

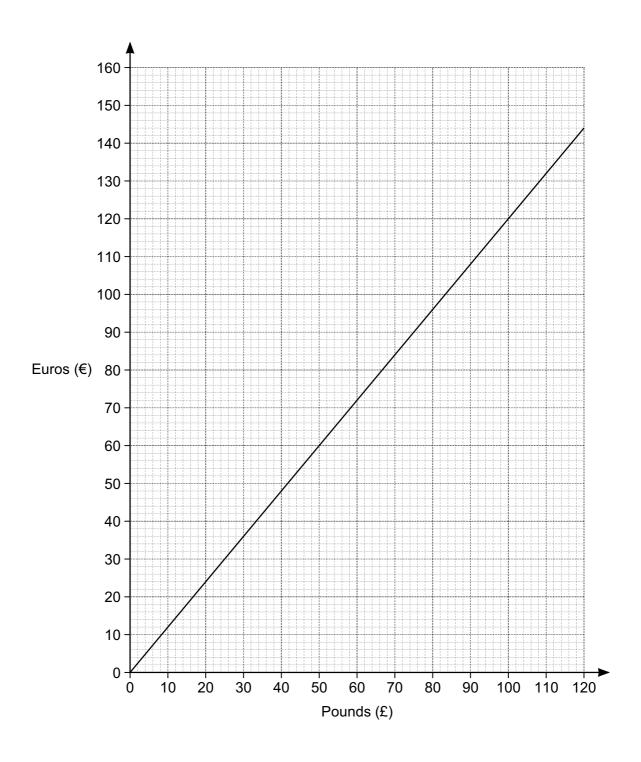
 $\sqrt{28} = AC$
 $\sqrt{28} = 5.29 \text{ or } -5.29$
 $AC = 5.29$

Explain what Sunita has done wrong.

·	
	111

(b) Calculate the length of AC.

22 This is a conversion graph between pounds and euros.



(a) Convert £36 into euros.

(a) €[1]

(b)	(i) Convert €400 into pounds

	(b)(i) £[3
	(ii) State an assumption that you have made in working out your answer to part (b)(i).
	[1
٠,	Explain how the graph shows that the number of euros is directly proportional to the numbe of pounds.
	[2

PLEASE DO NOT WRITE ON THIS PAGE

Copyright Information

OCR is committed to seeking permission to reproduce all third-party content that it uses in the assessment materials. OCR has attempted to identify and contact all copyright holders whose work is used in this paper. To avoid the issue of disclosure of answer-related information to candidates, all copyright acknowledgements are reproduced in the OCR Copyright Acknowledgements Booklet. This is produced for each series of examinations and is freely available to download from our public website (www.ocr.org.uk) after the live examination series.

If OCR has unwittingly failed to correctly acknowledge or clear any third-party content in this assessment material, OCR will be happy to correct its mistake at the earliest possible opportunity.

For queries or further information please contact the Copyright Team, First Floor, 9 Hills Road, Cambridge CB2 1GE.

OCR is part of the Cambridge Assessment Group; Cambridge Assessment is the brand name of University of Cambridge Local Examinations Syndicate (UCLES), which is itself a department of the University of Cambridge.